

HF/VHF/UHF TRANSCEIVER - 9100

HF VHF UHF D-STAR GPS SATELLITE EME

The All-round Transceiver, IC-9100

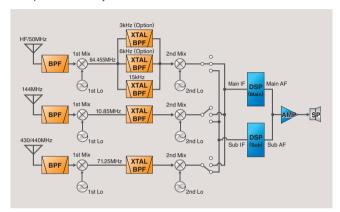


Double conversion & IF DSP technologies that support the IC-9100

Double conversion superheterodyne

Icom's basic idea about the best receiver circuit is to reproduce high fidelity audio without internal distortion. Our answer to achieve this goal is to adopt a double conversion superheterodyne system*. The double conversion system simplifies the electronic circuitry and reduces the number of components which cause internal distortion. The digital signal processing (DSP) technologies and image rejection mixer make it possible to adopt this system.

* A triple conversion system is used for the 1200MHz band.



Independent dual receivers

As seen in the above figure, the IC-9100 has 3 independent receiver circuits from the antenna connector to the second IF mixer (image rejection mixer). One each for HF/50MHz, 144MHz, 430/440MHz bands. See the table below for simultaneous receive pairs.

Main band	HF/50MHz band	144MHz band	430/440MHz band	1200MHz band
HF/50MHz	_	V	~	✓ *1
144MHz	/	-	~	✓ *1
430/440MHz	✓	V	_	✓ *1
1200MHz	✓ *1	✓ *1	✓ *1	_

^{*1} With optional UX-9100.

32-bit floating point DSP & 24-bit AD/DA converters

The heart of the IC-9100 is the proven combination of the 32-bit floating point DSP and 24-bit AD/DA converters. This powerful combination supports many digital processing features.



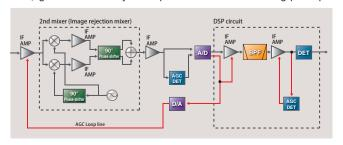
DSP unit for the main band> ADSP-21369 Internal clock speed: 333MHz 32-bit floating point DSP Max. performance: 2000MFLOPS



<DSP unit for the sub band> ADSP-21375 Internal clock speed: 266MHz 32-bit floating point DSP Max. performance: 1600MFLOPS

AGC loop management

Digital IF filters, manual notch filter and other digital functions are incorporated in the AGC loop management controlled by the DSP unit. The AGC effectively works for the desired signal and rejects blocking by strong adjacent signals out of the filter passband. The AGC time constant presets (slow, medium and fast) give the flexibility and speed needed for working pile-ups.



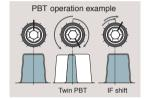
Digital IF filter

The IC-9100 DSP allows you to "build your own" digital IF filter. You can quickly choose bandwidth, shape factor, and center frequency, so that you can work that rare DX station. Three filter memories allow you to change filter settings instantly, a great help during contesting or other tough conditions.

Mode	Passband width range
SSB, SSB-D, CW	50Hz-500Hz (50Hz step), 600Hz-3600Hz (100Hz step)
RTTY	50Hz-500Hz (50Hz step), 600Hz-2700Hz (100Hz step)
AM, AM-D	200Hz-10.0kHz (200Hz step)
FM, FM-D, DV* (* option)	15kHz, 10kHz, 7.0kHz (Fixed)

■ Digital twin PBT and IF shift

After "building your own" digital IF filter, you can use the digital twin Passband Tuning (PBT) to shift and narrow the IF passband until the interference is gone and you can clearly hear that weak signal.



Noise reduction

The 16-step variable noise reduction can significantly enhance the receiver's signal-to-noise ratio, giving you a clean, clear audio signal that may make the difference between making the contact or not.

Noise blanker

The digital noise blanker reduces interference from pulse-type noise such as engine ignition. The noise blanker allows you to change the threshold level as well as blank duration parameter and attenuation

■ RF speech compressor

The digital RF speech compressor boosts average talk power, improving signal strength and readability in SSB mode. It is useful for for breaking through the noise and complete the QSO.

Adjustable transmit bandwidth

The transmit bandwidth is selectable from 100, 200, 300, 500Hz at the low-pass edge, and 2500, 2700, 2800, 2900Hz at the high-pass edge, respectively. Three types of high and low combinations can be stored in the memory as favorite settings.

■ HF/50MHz, 144MHz 100W, 430/440MHz 75W

The IC-9100 uses high efficiency power amplifiers and large heat sink providing stable output power, even during long periods of operation.



HF/50MHz FET



144MHz FET





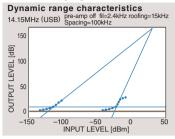
430/440MHz FFT

HF/VHF/UHF TRANSCEIVER

HF/50MHz functions and features

+30dBm class third-order intercept point

Using receiver design techniques introduced in Icom's highest grade HF transceivers, the IC-9100 has an IP3 of +30dBm (typ.) in 14MHz band. Even a weak signal adjacent to strong signals is clearly received by the IC-9100.



■ Three first IF filters (3/6/15kHz) for HF/50MHz band

The IC-9100 comes with a built-in 15kHz 1st IF filter and can

accept up to two optional filters (3kHz FL-431 and 6kHz FL-430). By changing the first IF filter width according to the operating mode, the desired signal is protected from adjacent inband signals at the later stages for better receiver performance.



1st IF filters (6kHz, 3kH

■ RTTY demodulator and decoder

The built-in RTTY demodulator and decoder allow you to instantly read an RTTY message on the display. No external units or PC required. The built-in tuning indicator visually helps in critical tuning.

■ Ample CW functions

All of the following CW capabilities are included in the IC-9100:

- 4 channels of keyer with 70 characters of memory per channel
- Multi-function electronic keyer with adjustable keying speed from 6-48 wpm, dot-dash ratio from 1:1:2.8 to 1:1:4.5 and paddle polarity
- Bug keyer and full break-in function

Built-in Antenna Tuner for HF/50MHz band

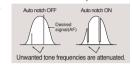
The internal antenna tuner automatically tunes for low SWR in the HF and 50MHz bands. Once you transmit on a frequency, the tuner can instantly retune the frequency using its built-in memory.



■ Manual notch filter and auto notch filter

The manual notch filter controlled by the DSP has extremely sharp characteristics and provides more than 70dB of attenuation. It eliminates persistent

beat tones without affecting the AGC loop function. The automatic notch filter tracks and eliminates two or more interfering signals, such as beat signals and carriers or tones from digital signals.



Other HF/50MHz features

- Two preamplifier types for HF/50MHz bands: Preamp 1: Increases low level signal improving intermodulation, Preamp 2: High gain preamplifier
- Triple band stacking register Quick split and frequency lock functions
- RIT and ⊿Tx variable up to ± 9.999kHz SSB/CW synchronous tuning automatically shifts the carrier point when switching between CW and LSB/USB modes AH-4 control circuit

■ HF to UHF common features

 Built-in voice synthesizer announces operating frequency, mode and S-meter level
 User programmable band edge beep (Can be disabled)
 Microphone equalizer and adjustable transmit bandwidth
 20dB

built-in attenuator • ±0.5ppm high frequency stability • Audio equalizer function • 1Hz pitch tuning and display • Automatic tuning steps • Program, memory, select memory, mode select and Δf scanning • Up to 424 memory channels* (* With optional UX-9100.) • Headphone separate function (left for main audio, right for sub audio)



Sophisticated operation with expansion capabilities

■ Large, Multi-function LCD

The large multi-function LCD displays frequency, 9-character channel name, channel number, multi functional meter (includes S-meter, RF output, SWR and ALC level) for both the main and sub bands vertically. The dot-matrix portion of the LCD shows the following items:

- Channel name
- · Function key assignment
- Band scope
- RTTY decoder screen
- Memory keyer contents
- Graphical SWR scale
- D-STAR call sign, message, DR list
- GPS position information.



Band scope example

■ USB connector for PC control

The IC-9100 has a standard type B USB connector and can be connected to a PC. Modulation input, audio output, RTTY demodulator output and CI-V command can be controlled via the USB cable. Also, the conventional CI-V remote control jack is built in to the IC-9100.



USB connect

■ Optional CS-9100 programming software

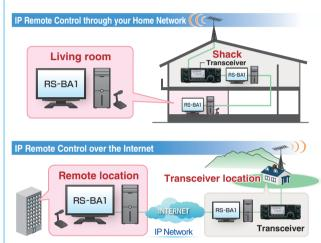
When used with the optional CS-9100 programming software, memory channels, band edges, repeater list for DR mode, D-STAR callsign and GPS memory channels can be easily edited with a PC. A USB cable is required for PC connection.




Optional RS-BA1 IP remote control software

The optional RS-BA1 allows you to use the IC-9100 from another room using your home network, or even from a remote location over the Internet. The RS-BA1 has low voice latency.





REAR PANEL VIEW



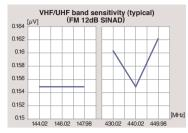
- 1 Tuner Socket
- O DC Power Socket
- 3 144MHz Antenna Connector
- 430/440MHz Antenna Connector
- **6** Ground Terminal
- 6 HF/50MHz Antenna Connectors
- Data1 Jack
- O Data2 Jack
- Key Jack

- ALC Input Jack
- Send Control Jack
- ACC Socket
- CI-V Remote Control Jack
- USB Connector
- (With optional UX-9100)
- (Main) External Speaker Jack
- External Speaker Jack (Sub-band)
- Dimensions (W×H×D): 315×116×343 mm; (Projections not included): 12.4×4.57×13.5 in
- Weight (approx.) IC-9100 : 11kg; 24.3lb
 UX-9100 : 950q; 2.1lb

VHF/UHF functions and features

Superb readability in the VHF/UHF band

The IC-9100 provides excellent receiver sensitivity in the VHF/UHF bands, equivalent to the highly-acclaimed previous VHF/UHF dedicated model, the IC-910H. The IF DSP greatly improves intermodulation and noise elimination and offers better readability than the IC-910H.



Ready-to-install 1200MHz band unit

By installing the optional UX-9100 1200MHz band unit, you can be operational on the 1200MHz band immediately. The IC-9100 fully covers the HF/50, 144, 430/440 and 1200MHz amateur bands in multiple modes.



UX-9100, 1200MHz band unit

■ Satellite mode operation

The satellite mode synchronizes the uplink (transmitting) and downlink (receiving) frequencies, and tracks the frequencies in the same tuning step. This function matches both normal and reverse mode satellites. Compensation of the Doppler effect can be performed easily. 20 satellite memory channels store frequencies, mode and tone settings for quick set-up.

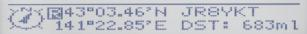
Optional D-STAR* DV mode (* Digital Smart Technology for Amateur Radio)

The optional UT-121 provides D-STAR DV mode digital voice and low speed data communication. Linking of D-STAR repeaters over the Internet allows you to communicate virtually anywhere. In addition to 144MHz, 430/440MH and 1200MHz band, the D-STAR DV mode can be used in 28MHz and 50MHz band simplex mode.

- D-STAR DR mode operation makes it easy to access D-STAR repeaters
- GPS position reporting functions
 (External GPS receiver can be connected via data 1 connector. Position data can be entered manually.)
- One-touch reply function
- Digital call sign squelch
- · Received call sign record
- · Automatic received message display



UT-121, D-STAR UNIT



Received GPS data indication example

■ Other VHF/UHF features

- VSC (Voice Squelch Control) function
- AFC function (FM/DV mode)
- CTCSS and DTCS tone encoder and decoder
- 9600bps data socket
- Automatic repeater function* and one-touch repeater function (* USA and KOR versions only)



SPECIFIC	CITAC	NS				
	G	ENERAL				
• Frequency cover	rage (unit: MI	Hz)*1:				
Receive	0.030-	60.000*2	136.000-			
	420.000-	480.000*2	1240.000-	1320.000*2*3		
Transmit	1.800-	1.999	3.500-	3.999		
	5.255-	5.405*2	7.000-	7.300		
	10.100-	10.150	14.000-	14.350		
	18.068-	18.168	21.000-	21.450		
	24.890-	24.990	28.000-	29.700		
	50.000-	54.000	144.000-	148.000		
430.000- 450.000 1240.000- 1300.000*3						
			coverage deper			
*2 Some frequency ranges are not guaranteed. *3 With optional UX-9100.						
 Mode : USB, LSB, CW, RTTY (FSK), FM, 						
AM*, DV (with UT-121)						
		,	not receive on 1			
 No. of memory of 			9 Ch for each			
430/440, 1200MHz band)						
4 Call Ch* (1 Ch for each band)						
24 Scan edges* (6 Ch for each band)						
20 satellite and 50 GPS memories						
* With optional UX-9100.						
	Power supply requirement : 13.8V DC ±15 %					
 Operating temp. 			C; +32°F to +1			

IC-9100 UX-9100 24.0A 11.0A

SO-239 (50Ω)×2 SO-239 (50Ω)

315×116×343 mm; 12.4×4.57×13.5 in

11kg; 24.3lb

950g; 2.1lb

Type-N (50Ω)

4.5A

5.5A

Type-N (50Ω) (With UX-9100)

: 13.8V DC ±15 %		RE
: 0°C to +50°C; +32°F to +122°F		
: Less than ±0.5ppm (0°C to +50°C)	Intermediate frequencies	: _

Sensitivity

HF/50MHz 64.455MHz, 36kHz 144MHz 10.850MHz 36kHz 430/440MHz 71.250MHz, 36kHz 1200MHz(With UX-9100) 243.950MHz. 10.950MHz. 36kHz

	0.5-1.8MHz			144/440MHz	1200MHz*1
SSB/CW			0.13μV*4		0.11 μV
AM	12.6 μV*3	2.0 µV*₃	1.6 μV*4	1.4µV	_
FM		0.5μV*3*5			0.18μV
DV^{*2} - $1.0 \mu V^{*3*5} 0.63 \mu V^{*4} 0.35 \mu V 0.35 \mu$					
SSB/CW, AM: 10dB S/N, FM: 12dB SINAD, DV: 1% BER					

*1 With UX-9100 *2 With UT-121 *3 Preamp-1 ON *4 Preamp-2 ON *5 28–29.7MHz

TRANSMITTER

 Modulation system SSB Digital PSN modulation Digital Low power modulation Digital Phase modulation AM DV (With LIT-121) GMSK Digital Phase modulation

 Output power | HF/50MHz | 144MHz | 440MHz | 1200MHz | SSB/CW/RTTY/FM/DV*2 | 2–100W | 2–100W | 2–75W | 1–10W | AM | 2–30W | – – – –

1 With UX-9100 *2 With UT-121

Spurious emissions (Spurious domain) 1.8-29.7MHz Less than -50dB 50, 144MHz Less than -63dB 430/440MHz Less than -61.8dB

Less than –53dB (With UX-9100) More than 40dB 1200MHz Carrier suppression : More than 55dB More than 40dB (With UX-9100) Unwanted sideband

1200MHz Microphone connector : 8-pin connector (600 Ω) Selectivity More than 2.4kHz/-6dB (BW: 2.4kHz, sharp) Less than 3.4kHz/-40dB More than 500Hz/-6dB ĊW (BW: 500Hz, sharp) Less than 700Hz/-40dB More than 500Hz/–6dB Less than 800Hz/–40dB (BW: 500Hz sharp) AM (BW: 6kHz) More than 6.0kHz/–6dB Less than 10.0kHz/–40dB FM (BW: 15kHz) More than 12.0kHz/-6dB Less than 22.0kHz/-40dB DV (with LIT-121) More than -50dB (12.5kHz spacing) 1200MHz (With UX-9100) More than 2 3kHz/-6dB SSB, CW More than 15.0kHz/-6dB

Squelch sensitivity (threshold):

	HF	50MHz	144MHz	440MHz	1200MHz*1
FM	0.3μV*2	0.3μV*³	0.18 μV	0.18 μV	0.18 μV
SSB	5.6 µV*2	5.6 μV* ³	1.0 μV	1.0 μV	1.0 μV

With UX-9100 *2 Preamp-1 ON *3 Preamp-2 ON

144, 430/440MHz More than 60dB 1200MHz

More than 50dB (With UX-9100) Except IF through points on 50MHz band.

: More than 2.0W at 10% distortion Audio output power

Some options may not be available in some countries. Please ask your dealer for details.

(at 13.8V DC) with an 8Ω load

: 2-conductor 3.5 (d) mm (1/8") /8 Ω EXT SP connectors

Supplied accessories:

- Electronic keyer plug Hand microphone, HM-36 · ACC cable (13-pin)
- DC power cable

· Spare fuses

OPTIONS

Frequency stability

 Antenna connector HF/50MHz

144MHz

1200MHz

• Dimensions (W×H×D)

· Weight (approx.)

UX-9100

430/440MHz

(Projections not included)

RX

Current drain (at 13.8V DC)

Max. power

Max. audio



Covers all HF and 50MHz bands, provides clean, stable 1kW output. Automatic antenna tuner and compact detachable controller are standard, 2 exciter inputs are available.



AH-2b ANTENNA ELEMENT For mobile operation with the AH-4. All bands between 7-54 MHz can be matched.



AH-4 HF+50MHz AUTOMATIC ANTENNA TUNER Covers 3.5-54MHz with a 7m (23ft) or longer wire antenna



PS-126 DC POWER SUPPLY 13.8V DC, 25A max. with 4-pin type connector.



HM-36 HAND MICROPHONE Same as supplied



SM-50 DESKTOP MICROPHONE Unidirectional dynamic microphone. [UP/DOWN] switches and low cut function are available



SM-30 DESKTOP MICROPHONE Compact, lightweight electret micro-phone. Low cut function is available.



CT-17 CI-V LEVEL CONVERTER For external transceiver control using a PC with an RS-232C.



SP-21 EXTERNAL SPEAKER Input impedance: 8 \Omega Max. input power: 5W



SP-23 EXTERNAL SPEAKER 4 audio filters: headphone jack Input impedance: 8Ω Max. input power: 5W



Allows you to operation on the 1200MHz band.



UT-121 D-STAR UNIT Provides D-STAR DV mode capability at 4.8kbps (Voice + Data).



FL-430 6kHz 1st IF FILTER FL-431 3kHz 1st IF FILTER 1st IF filters for HF/50MHz band



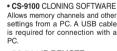
OPC-2218LU DATA CABLE For D-STAR DV mode PC connection (Data 1 Jack (IC-9100) to USB)



OPC-1529R DATA CABLE For D-STAR DV mode or GPS receiver connection. (Data 1 Jack (IC-9100) to RS-232C)



OPC-599 CABLE ADAPTER Converts 13-pin ACC connector to 7-pin + 8-pin ACC connector.



• RS-BA1 IP REMOTE CONTROL SOFTWARE For IP remote transceiver control from a PC.

• MB-123 CARRYING HANDI F Same as supplied.

Count on us!

lcom, Icom Inc. and the Icom logo are registered trademarks of Icom Incorporated (Japan) in the United States, the United Kingdom, Germany, France, Spain, Russia, Japan and/or other countries.

Icom America Inc.

2380 116th Avenue NE, Bellevue, WA 98004, U.S.A. Phone: +1 (425) 454-8155 Fax: +1 (425) 454-1509 E-mail: sales@icomamerica.com URL: http://www.icomamerica.com

Icom Canada

Glenwood Centre #150-6165 Highway 17, Delta, B.C., V4K 5B8, Canada Phone: +1 (604) 952-4266 · +1 (604) 952-0090 -mail : info@icomcanada.com RL : http://www.icomcanada.com

Icom Brazil

Rua Pernambuco, 353 - Sala 901 Belo Horizonte, M.G. 30130-150, Brazil Phone: +55 (31) 3582 8847 : +55 (31) 3582 8987 E-mail : sales@icombrazil.com

Icom (Europe) GmbH

Communication Equipment Auf der Krautweide 24 65812 Bad Soden am Taunus, Germany Phone : +49 (6196) 76685-0 Fax : +49 (6196) 76685-50 E-mail : info@icomeurope.com URL : http://www.icomeurope.com

ICOM INC. 1-1-32, Kami-minami, Hirano-ku, Osaka 547-0003, Japan Phone: +81 (06) 6793 5302 Fax: +81 (06) 6793 0013

Icom Spain S.L.

Ctra. Rubi. No. 88 "Edificio Can Castanver Bajos A 08174, Sant Cugat del Valles, Barcelona, Spain
Phone: +34 (93) 590 26 70
Fax : +34 (93) 589 04 46
E-mail: icom@icomspain.com

URL: http://www.icomspain.com

Icom Polska

81-850 Sopot, ul. 3 Maja 54, Poland Phone: +48 (58) 550 7135 : +48 (58) 551 0484 E-mail: icompolska@icompolska.com.pl
URL: http://www.icompolska.com.pl

Icom (UK) Ltd.

Blacksole House, Altira Park Herne Bay, Kent, CT6 6GZ, U.K. Phone: +44 (0) 1227 741741 Fax : +44 (0) 1227 741742 E-mail: info@icomuk.co.uk URL: http://www.icomuk.co.uk

Icom France s.a.s.

Zac de la Plaine, 1 Rue Brindejonc des Moulinais, BP 45804, 31505 Toulouse Cedex 5, France Phone: +33 (5) 61 36 03 03

Fax :+33 (5) 61 36 03 00

E-mail: icom@icom-france.com

URL : http://www.icom-france.com

Icom (Australia) Pty. Ltd.

Unit 1 / 103 Garden Road, Clayton, VIC 3168 Australia Phone: +61 (03) 9549 7500 : +61 (03) 9549 7505 E-mail: sales@icom.net.au URL : http://www.icom.net.au

Icom New Zealand

www.icom.co.jp/world

146A Harris Road, East Tamaki, Auckland New Zealand Phone : +64 (09) 274 4062 Fax : +64 (09) 274 4708 E-mail: inquiries@icom.co.nz URL: http://www.icom.co.nz

Asia Icom Inc.

6F No. 68, Sec. 1 Cheng-Teh Road, Taipei, Taiwan, R.O.C. Phone : +886 (02) 2559 1899 Fax : +886 (02) 2559 1874 E-mail: sales@asia-icom.com URL: http://www.asia-icom.com

Beijing Icom Ltd.

URL: http://www.bjicom.com

10C07, Long Silver Mansion, No.88, Yong Ding Road, Haidian District, Beijing, 100039, China Phone: +86 (010) 5889 5391/5392/5393 Fax : +86 (010) 5889 5395 E-mail: bjicom@bjicom.com

Your local distributor/dealer: